

THE "mini" COMBI OVEN-STEAMER

| Project |
|--------------|
| Item |
| Quantity |
| FCSI Section |
| Approval |
| Date |



Featuring the

"Advanced Closed System"

ELECTRIC HEATED – Boilerless

Cooking Modes:

- Steam (86 248°F)
- Hot Air (86 482°F)
- "Delta T" slow cooking
- "Crisp & Tasty"
- Combi (212 482°F)
- Retherm (248 320°F)
- "Cook & Hold"

Cleveland Standard Features:

- "Advanced Closed System" with "Crisp & Tasty" de-moisturizing feature
- "Press & Go" one step, recipe start buttons
- Requires minimum space fits anywhere saving expensive floor space
- Boilerless injection system for steam
- Vented, double glass door with integrated door stop and self draining condensate drip tray
- Tray Timer (time-delayed loading for each level)
- Easy to understand menu icons with bright graphics display
- Continuous self diagnostic system with full text message display
- Digital controls for temperature, time and core probe settings
- Advanced programming for preselected start cooking time
- Program unlimited recipes with up to 20 steps each
- CONVOTHERM Cookbook with pre-programmed recipes
- Cook & Hold and Delta-T cooking
- Stores all device settings and recipes in an additional memory module (ID module)
- Multipoint core temperature probe
- Heavy duty stainless steel design
- Reliable door contact switch with long life
- Easy to clean removable door gasket
- Condensate drip tray on oven
- Oven light with shockproof glass cover
- Slamable rotary lever door lock
- Two (2) speed auto reversing convection fan for even heat distribution
- easyToUCHTM control panel with USB connection for easy transfer of programs and recipes

MODEL: OES 6.10 mini 2 in 1

CAPACITY: Three (3)

Three (3) - 13" by 18" half size sheet pans * or

Three (3) $-12" \times 20"$ by 2 1/2" steam table pans or

Three $(3) - 12" \times 20"$ wire fry baskets

*The "mini" will hold six 13" x 18" half size sheet pans per compartment but is designed for optimal cooking results for three pans per compartment .



Short Form Specifications

Shall be Cleveland Model: OES 6.10 mini 2in1 Combination Convection Oven / Steamer with simple to operate programmable controls for Hot Air, Convection Steam, and Combination cooking modes, "Cook & Hold" and "Delta T" slow-cooking capabilities, "Advanced Closed System" with "Crisp & Tasty" de-moisturizing feature. Multiple cooking stage program, one-step recipe start buttons, boilerless. Capacity for three (3) – 12" x 20" by 2 1/2" steam table pans per compartment.

Options and Accessories

- ☐ CONVOClean hands free automatic compartment washing system
- Open base stand with adjustable legs
- Smooth action hand shower for compartment cleaning
- ☐ Pressure spray bottle for manual cleaning
- CONVOClean compartment cleaning solution
- ☐ CONVORinse compartment rinse cycle solution
- □ 12" x 20" wire basket for frying products
- □ ConvoGrill grilling rack
- Chicken grill rack
- CONVOGrill Grilling Rack
- ☐ 12" x 20" Wire Shelves
- ☐ Kleensteam II Water Filters

SECT. IIA PAGE 63



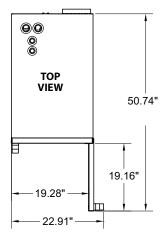
NOTE:

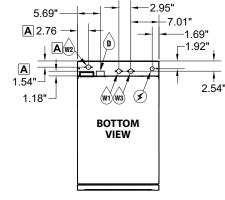
The owner / operator / purchaser must ensure that the Water Quality Requirements are met. Not meeting the water quality requirements will void the original equipment warranty.

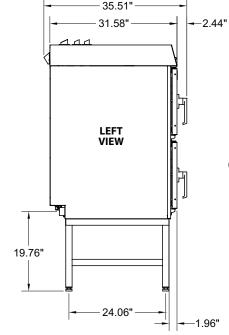
Water Quality Requirements:

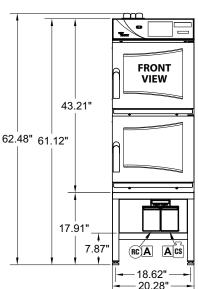
Conductivity min. 20 µS/cm (50 kOhms)

Chloride < 25 ppm









A - For automatic cleaning system option

ELECTRICAL CONNECTIONS

The 3 phase 208-240 volt units will be supplied with a 6 AWG,SOOW, 4 conductor 6 foot long cord. The customer will have to provide the NEMA plug (NEMA # 15-50P or L15-50P). Unit current rating 39.5 amps.

These units cannot be hard wired to the circuit box. They must have a NEMA plug to be connected to a mating NEMA receptacle (customer supplied) to comply with the U.L. and NEC electrical standards.

COLD WATER CONNECTION



One 3/4" GHT (Garden Hose Thread) connection. (Soft water connection) Use NSF approved hose. 35 PSI minimum, 60 PSI maximum.



One 3/4" GHT (Garden Hose Thread) connection. (Water connection cleaning system)





One 3/4" GHT (Garden Hose Thread) connection. (Cold water connection) Use NSF approved hose.35 PSI minimum, 60 PSI maximum.



DRAIN CONNECTION

2" tube. Do not connect other units to this drain. Drain line must be vented.



CONNECTION FOR CLEANING SOLUTION (Available as an option)



CONNECTION FOR RINSE SOLUTION (Available as an option)

SERVICE CLEARANCES

3" left, 3" right, 3" rear, allow 20" on top for service.

AGENCY APPROVALS

UL, UL - Sanitation (NSF Standards).

SHIPPING WEIGHT

310 lbs.